### Whitepaper

## **Innovative Design of Manhole Covers**

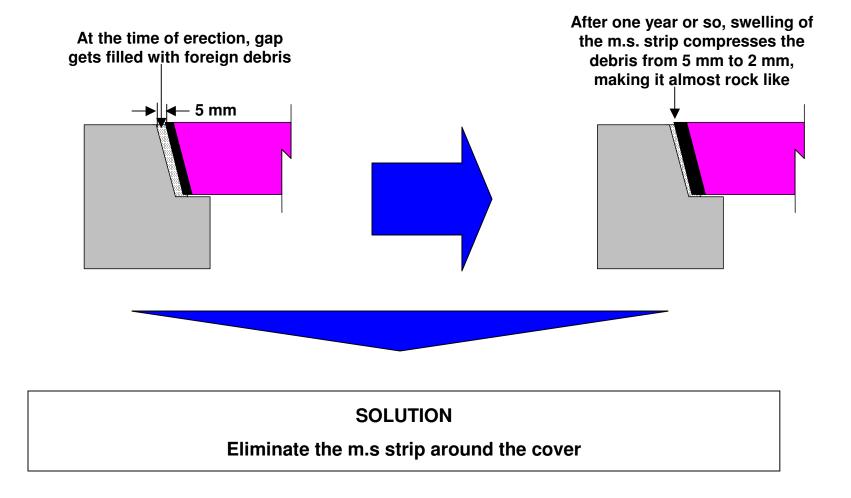


Aug 4th, 2010

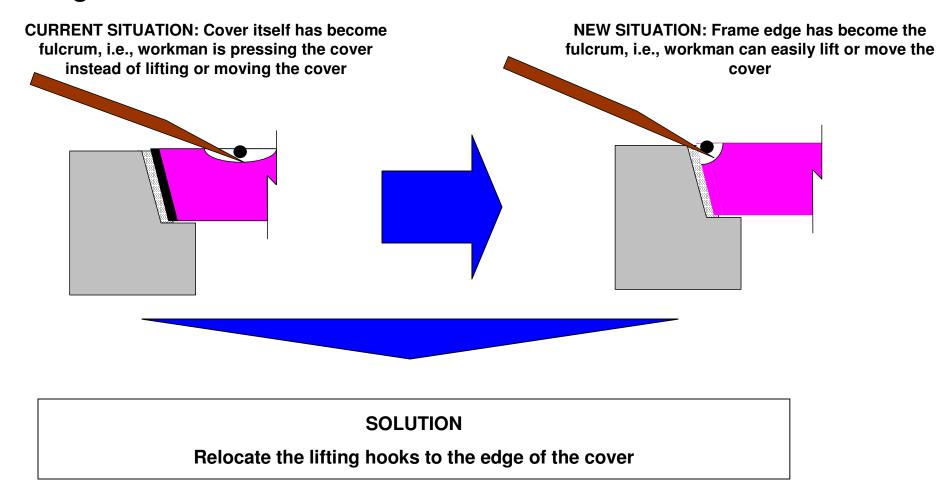
### **Background & Problem**

- ▶ IS standard for precast concrete manhole covers provides for a 2 mm m.s. strip around the periphery of the manhole cover
- ▶ It also provides for a 5 mm gap between the cover and the frame, and ...
- two mild steel lifting hooks placed around 2 to 3 inches away from the extreme edge of the cover
- Finally, it provides for a test load of 20 MT for HD, 10 MT for MD and 2.5 MT for LD
- All of the above except the test load have failed to provide a manhole cover that can be opened and closed as and when required

## Problem 1: Corrosion of M.S. strip makes it very difficult to remove the cover of the frame




## Problem 2: Position of the lifting hooks does not facilitate easily moving or lifting the cover



# Problem 3: Eventual corrosion of lifting hooks again makes it difficult to open the cover

#### **CURRENT SITUATION**

- M.S. lifting hooks are susceptible to corrosion with time
- Once corrosion is in an advanced stage the hooks fail and the cover cannot be opened in the traditional manner



#### **NEW SITUATION**

- M.S. lifting hooks have been hot dip galvanized to prevent corrosion
- These hooks will last a long time without failure

### **SOLUTION**

Hot dig galvanize the lifting hooks

## Problem 4: Holes provided for drainage on gully gratings get blocked as dust and other foreign material collect in them

CURRENT SITUATION: Holes get blocked with stones which cannot be removed

CONVERGENT HOLES

SOLUTION

Make holes diverging in shape

### FOR FURTHER INQUIRIES CONTACT

Naveen Gupta
Email – ngupta@kkindia.com
Mobile - 9910012478